

# COUNCIL DISTRICT 15

**2019 PRIMARY CARE PROFILES** 

A look at adult primary care access in New York City



## **COUNCIL DISTRICT 15**

Includes the Bedford Park, Fordham, Mount Hope, Bathgate, Belmont, East Tremont, West Farms, Van Nest, Allerton, and Olinville neighborhoods.

CD

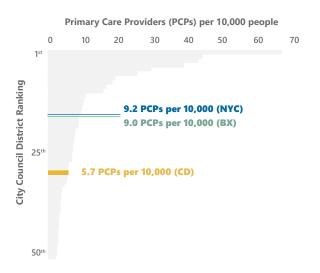
вх

NYC

For comparison purposes, each metric is displayed at the city (NYC), borough (BX), and Council District (CD) level

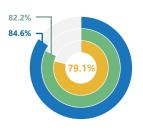
## **○¬ PRIMARY CARE ACCESS**

Primary care access is when a person is able to receive the primary care services needed that are timely, affordable, and in a geographically proximate location.



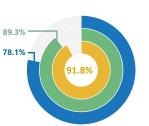
## **Primary Care Provider Availability**

Number of PCPs per 10,000 people. This District has an estimated **5.7 PCPs per 10,000 residents**.



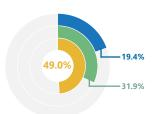
## **Health Insurance**

79.1% of District residents have health insurance coverage



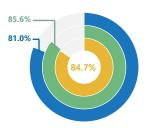
## **Medicaid Acceptance**

91.8% of PCPs in the District accept patients with Medicaid



## **PCMH-Recognition**

49.0% of the District's Primary Care Access Points are Patient-Centered Medical Home (PCMH)-Recognized

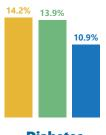


## **Medicare Acceptance**

84.7% of PCPs in the District accept patients with Medicare

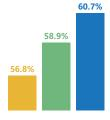
## HEALTH STATUS

Health status indicates factors that impact a population's overall health, and the level of primary care services needed to address the health needs of a population.



## **Prevalence**14.2% of District residents report

having diabetes



Lack of Immunization 56.8% of District

56.8% of District residents have not received the influenza vaccine



## Heart Disease Mortality

339.0 deaths per 100,000 District residents result from heart disease

## **Preventable ED Visits**

Number of Potentially Preventable
Emergency Department (PPED) Visits per
100 people. This district has an estimated
38.2 PPED visits per 100 residents.

40.9 PPED Visits per 100 (BX)

27.0 PPED Visits per 100 (NYC)

38.2 PPED Visits per 100 (CD)

City Council District Ranking

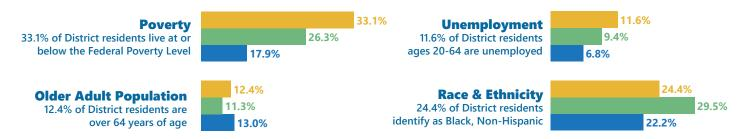
вх

NYC



## **SOCIOECONOMIC POSITION**

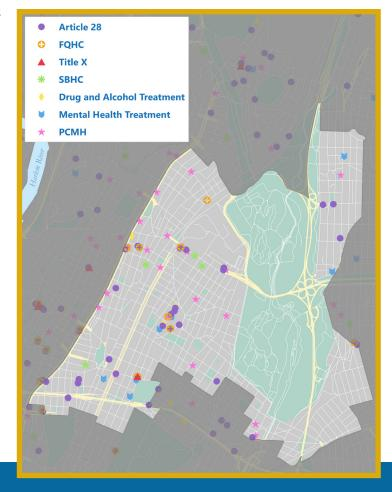
Socioeconomic position refers to the social and economic factors that significantly contribute to existing health disparities, and is interdependent with the quality of available primary care and level of care continuity provided.



## **№** FACILITIES

The locations of key health care facilities within the District, including those for specific populations, are mapped to display the distribution of sites that deliver primary care and related services.

COUNCIL DISTRICT FACILITY COUNT	FACILITY TYPE	ALL DISTRICTS AVERAGE
27	Article 28	19
7	Federally Qualified Health Centers (FQHCs)	3
0	Title X Family Planning Program	-0
10	Mental Health Treatment Centers	5
8	Drug and Alcohol Treatment Centers	6
4	School-Based Health Center	2
25	Patient-Centered Medical Home (PCMH) Access Point	12



## APPROACHES & ACTIVITIES TO IMPROVE PRIMARY CARE ACCESS

Promoting quality primary care access among all individuals across NYC is critical to ensuring health equity, creating healthy communities, and reducing health care costs. This profile may serve to inform health care planning and future siting of health care facilities. The findings also support advocacy for additional services to encourage equitable access to primary care.

- Ensure sufficient amount of PCPs in every district.
- Take measures such as PCP-to-population ratio into account when siting and providing capital for primary care facilities.
- Work towards primary care access parity for districts with relatively low socioeconomic position.
- Encourage high-quality primary care provision and access through reimbursement models that reward proven quality programs, such as Patient-Centered Medical Home, and targeted capital grants and loans.



## **Primary Care Development Corporation**

Founded in 1993 in New York City, PCDC is a nationally recognized nonprofit that catalyzes excellence in primary care through strategic community investment, capacity building, and policy initiatives to achieve health equity. In New York State, PCDC has worked with hundreds of primary care organizations to expand access to high-quality primary care.

As a Community Development Financial Institution (CDFI), PCDC provides low-interest capital and expertise to build, renovate, and expand community-based health care facilities, supporting providers in delivering quality care to their patients in settings that promote dignity, respect, and wellness. PCDC also provides expert consulting, training, and coaching to help primary care practices adopt patient-centered models, care coordination, and integrated services; improve operations; incorporate coordinated care; leverage health information technology; and boost patient health outcomes.

PCDC works with key policy makers, trade associations, and industry leaders to advance policy initiatives that strengthen, sustain, and expand access to quality primary care. In a rapidly evolving health policy environment, PCDC brings both policy expertise and nearly a quarter century's experience investing in and strengthening primary care practices in NYS.

## **Technical Notes**

For more information about data, measures, and methodology, please refer to the New York City Council District Profiles on our website: pcdc.org

### **Contact Information**

Primary Care Development Corporation 45 Broadway, Suite 530 New York, NY 10006 Mary M. Ford, MS mford@pcdc.org 212-437-3900 pcdc.org